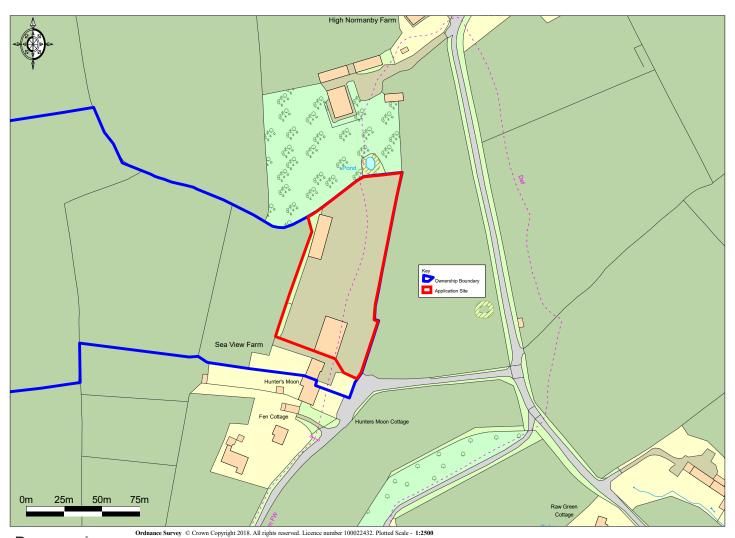




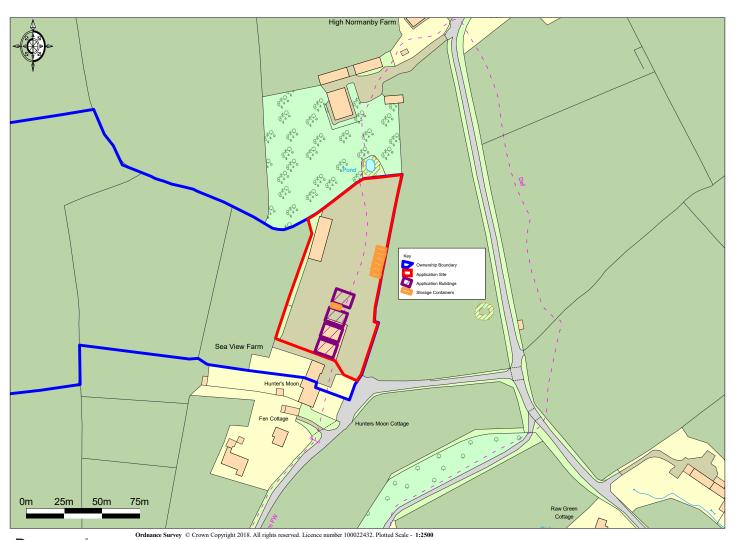
Scale: 1:10000 @ A4



Promap®

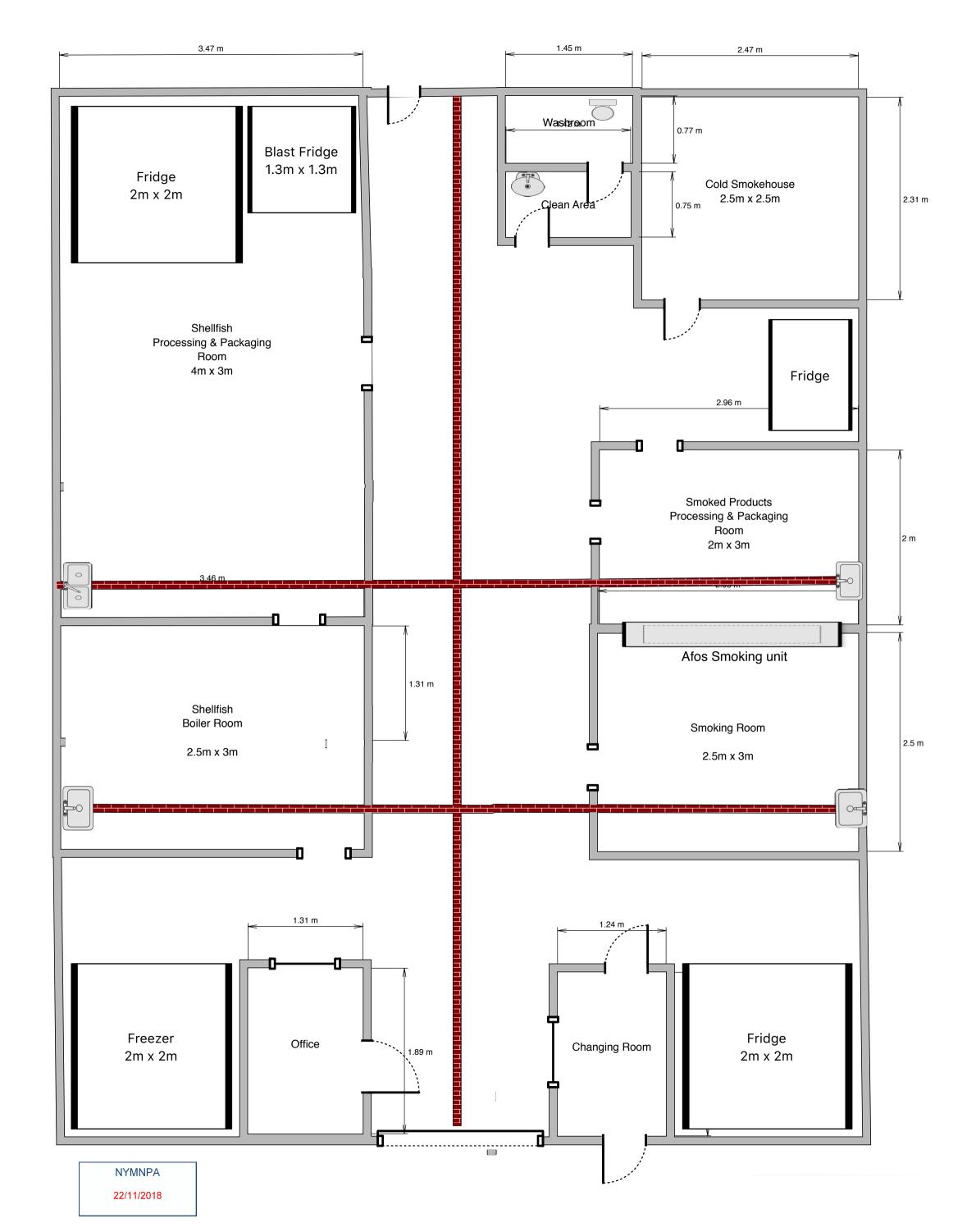
• LANDMARK INFORMATION GROUP®


Scale: 1:2500 @ A4

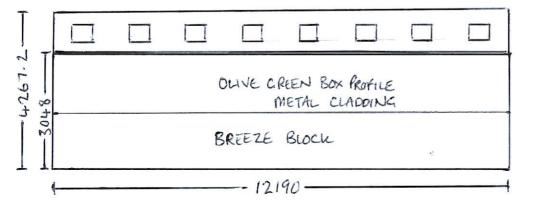




Scale: 1:2500 @ A4









**NYMNPA** 

22/11/2018

GEMMA OWSTON

BA (Hons) MSc

PLANNING CONSULTANT

The Stables Molescroft Farm Grange Way Beverley East Yorkshire HU17 9FS

www.owstonassociates.com

CARLANTH FISHING CO. LTO.
SEA VIEW FARM
HIGH NORMANBY
WHITBY
YOZZ LAPR

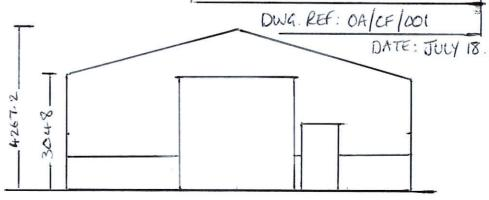
RETROSPECTIVE APPLICATION FOR REPLACEMENT BUILDING & CHANGE OF USE.

TITLE:

SCALE:

ELEVATIONS

1:100 @ A4



## 40 feet High Cube Specification



40 ft High cube Container				
Dimensions	External	12.192×2.438×2.896	M	
		40×8×9.5	FT	
	Internal	12.031×2.348×2.695	M	
Door Opening (W*H)		2.336×2.585	M	
Inside Cubic Capacity		76	CBM	
Maximum Gross Weight		30,480	KG	
Tare Weight		3,990	KG	
Maximum Payload		26,490	KG	

## 20 feet GP Specification



20 ft Containe	r		
Dimensions	External	6.058×2.438×2.591	M
		20×8×8.5	FT
	Internal	5.898×2.350×2.390	M
Door Opening (W*H)		2.336×2.280	M
Inside Cubic Capacity		33	СВМ
Maximum Gross Weight		30,480	KG
Tare Weight		2,200	KG
Maximum Payload		28,280	KG

The colour of all storage containers on site is Olive Green (RAL 6003).

NYMNPA

02/01/2019