The use of this data/drawing by the recipient acts as an agreement of the following statements. If you do not agree with any of the following information supplied to you please do not use the data/drawing and report any discrepancies in writing to Sanderson Weatherall before proceeding. All drawings are based upon site information supplied by third parties/sub contractors and as such their accuracy cannot be guaranteed. All features are approximate and subject to clarification by a detailed topographical survey, statutory service enquiries and confirmation of the legal boundaries. Check all dimensions on site. Drawings printed on mediums such as paper are not to be relied upon for scaling purposes as dimensional inaccuracy occur resulting from changes in environmental conditions. Use figured dimensions in all cases. All dimensions to be in metric standards unless stated otherwise.

Property of Sanderson Weatherall, 25 Wellington Street, Leeds. LS1 4WG. All rights of the copyright holders reserved. Unauthorised copying, hiring, lending of this data for financial or commercial gain prohibited ©

Revision :	Drawn :	Date :
DRAFT	GCS	05.02.16



Dr. Alex Stevenson

Coal House

Garden Store

ENTRANCE

Storage 8 m²

WC 2 m²

ENTRANCE

Address: Park Hall, Aislaby

Ground floor, as existing

Job Ref : 153092	Dwg No : 150-03	Revision : 01	
Drawn :	Checked:	Scale: @A1	
SRi	SRi	1:50	
Status :			

Ground floor, as existing

Boot Room

Morning Room

PRIMARY ENTRANCE

Inner Courtyard

WC 3 m²

Dining Room

Larder 4 m²

ENTRANCE

Kitchen 17 m²

Pantry 4 m²

Kitchen 25 m²

Drawing Room

Green House

Property of Sanderson Weatherall, 25 Wellington Street, Leeds. LS1 4WG. All rights of the copyright holders reserved. Unauthorised copying, hiring, lending of this data for financial or commercial gain prohibited ©

Drawn: Date:





Dr. Alex Stevenson

Address: Park Hall, Aislaby

First floor, as existing

Job Ref : 153092 Dwg No : 150-04 1:50 DRAFT

Roof Plan, as existing

The use of this data/drawing by the recipient acts as an agreement of the following statements. If you do not agree with any of the following information supplied to you please do not use the data/drawing and report any discrepancies in writing to Sanderson Weatherall before proceeding. All drawings are based upon site information supplied by third parties/sub contractors and as such their accuracy cannot be guaranteed. All features are approximate and subject to clarification by a detailed topographical survey, statutory service enquiries and confirmation of the legal boundaries. Check all dimensions on site. Drawings printed on mediums such as paper are not to be relied upon for scaling purposes as dimensional inaccuracy occur resulting from changes in environmental conditions. Use figured dimensions in all cases. All dimensions to be in metric standards unless stated otherwise.

Property of Sanderson Weatherall, 25 Wellington Street, Leeds. LS1 4WG. All rights of the copyright holders reserved. Unauthorised copying, hiring, lending of this data for financial or commercial gain prohibited ©

Revision : Drawn : Date :



Dr. Alex Stevenson

Address: Park Hall, Aislaby

Drawing:

Roof plan, as existing

 Job Ref :
 Dwg No :
 Revision :

 153092
 150-05

 Drawn :
 Checked :
 Scale : @A1

 SRi
 SRi
 1 : 50

DRAFT

The use of this data/drawing by the recipient acts as an agreement of the following statements. If you do not agree with any of the following information supplied to you please do not use the data/drawing and report any discrepancies in writing to Sanderson Weatherall before proceeding. All drawings are based upon site information supplied by third parties/sub contractors and as such their accuracy cannot be guaranteed. All features are approximate and subject to clarification by a detailed topographical survey, statutory service enquiries and confirmation of the legal boundaries. Check all dimensions on site. Drawings printed on mediums such as paper are not to be relied upon for scaling purposes as dimensional inaccuracy occur resulting from changes in environmental conditions. Use figured dimensions in all cases. All dimensions to be in metric standards unless stated otherwise. Property of Sanderson Weatherall, 25 Wellington Street, Leeds. LS1 4WG. All rights of the copyright holders reserved. Unauthorised copying, hiring, lending of this data for financial or commercial gain prohibited © Drawn: Date: Existing Roof Plan 6100 First Floor 3300 Ground Floor

South elevation, as existing



West elevation, as existing

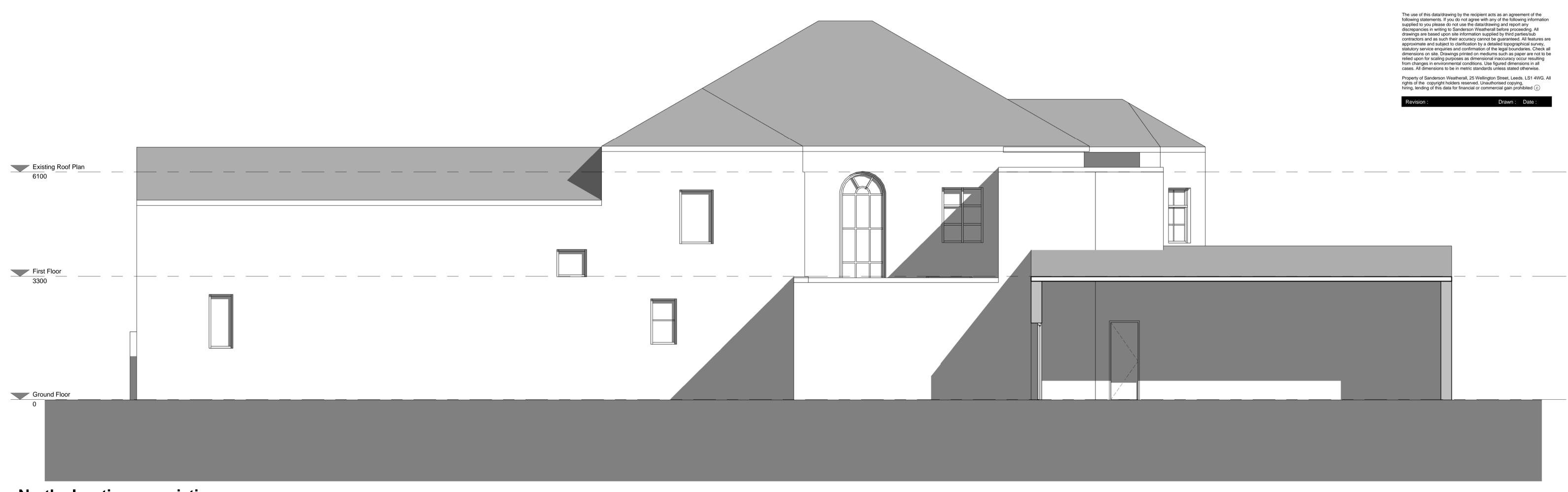


Dr. Alex Stevenson

Address: Park Hall, Aislaby

Elevations, south and west, as

Job Ref : 153092	Dwg No : 150-06	Revision : 01
Drawn :	Checked :	Scale: @A1
SRi	SRi	1:50
Status :		



North elevation, as existing

Existing Roof Plan
6100 First Floor
3300 Ground Floor
0

Dr. Alex Stevenson

Address: Park Hall, Aislaby

Elevations, north and east, as existing

Dwg No : 150-07

East elevation, as existing

The use of this data/drawing by the recipient acts as an agreement of the following statements. If you do not agree with any of the following information supplied to you please do not use the data/drawing and report any discrepancies in writing to Sanderson Weatherall before proceeding. All drawings are based upon site information supplied by third parties/sub contractors and as such their accuracy cannot be guaranteed. All features are approximate and subject to clarification by a detailed topographical survey, statutory service enquiries and confirmation of the legal boundaries. Check all dimensions on site. Drawings printed on mediums such as paper are not to be relied upon for scaling purposes as dimensional inaccuracy occur resulting from changes in environmental conditions. Use figured dimensions in all cases. All dimensions to be in metric standards unless stated otherwise.

Property of Sanderson Weatherall, 25 Wellington Street, Leeds. LS1 4WG. All rights of the copyright holders reserved. Unauthorised copying, hiring, lending of this data for financial or commercial gain prohibited ©

Drawn: Date:



Dr. Alex Stevenson

Address: Park Hall, Aislaby

Ground floor, as proposed

Job Ref: Dwg No: 153092 300-03 Scale: @A1 1:50

Architecture

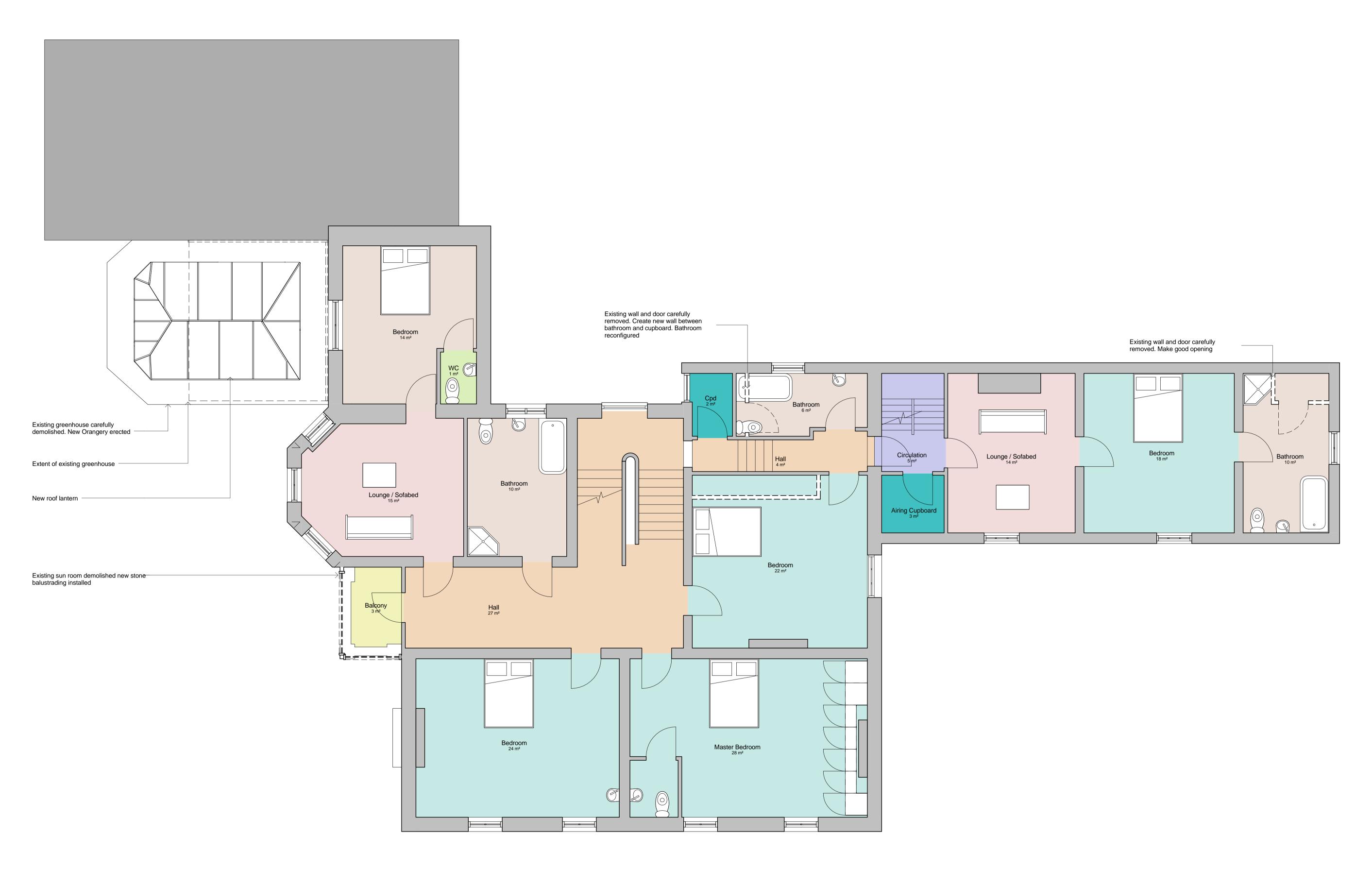
www.sw-architecture.co.uk

DRAFT

Ground floor, as proposed 1:50

Property of Sanderson Weatherall, 25 Wellington Street, Leeds. LS1 4WG. All rights of the copyright holders reserved. Unauthorised copying, hiring, lending of this data for financial or commercial gain prohibited ©

Drawn: Date:





Dr. Alex Stevenson

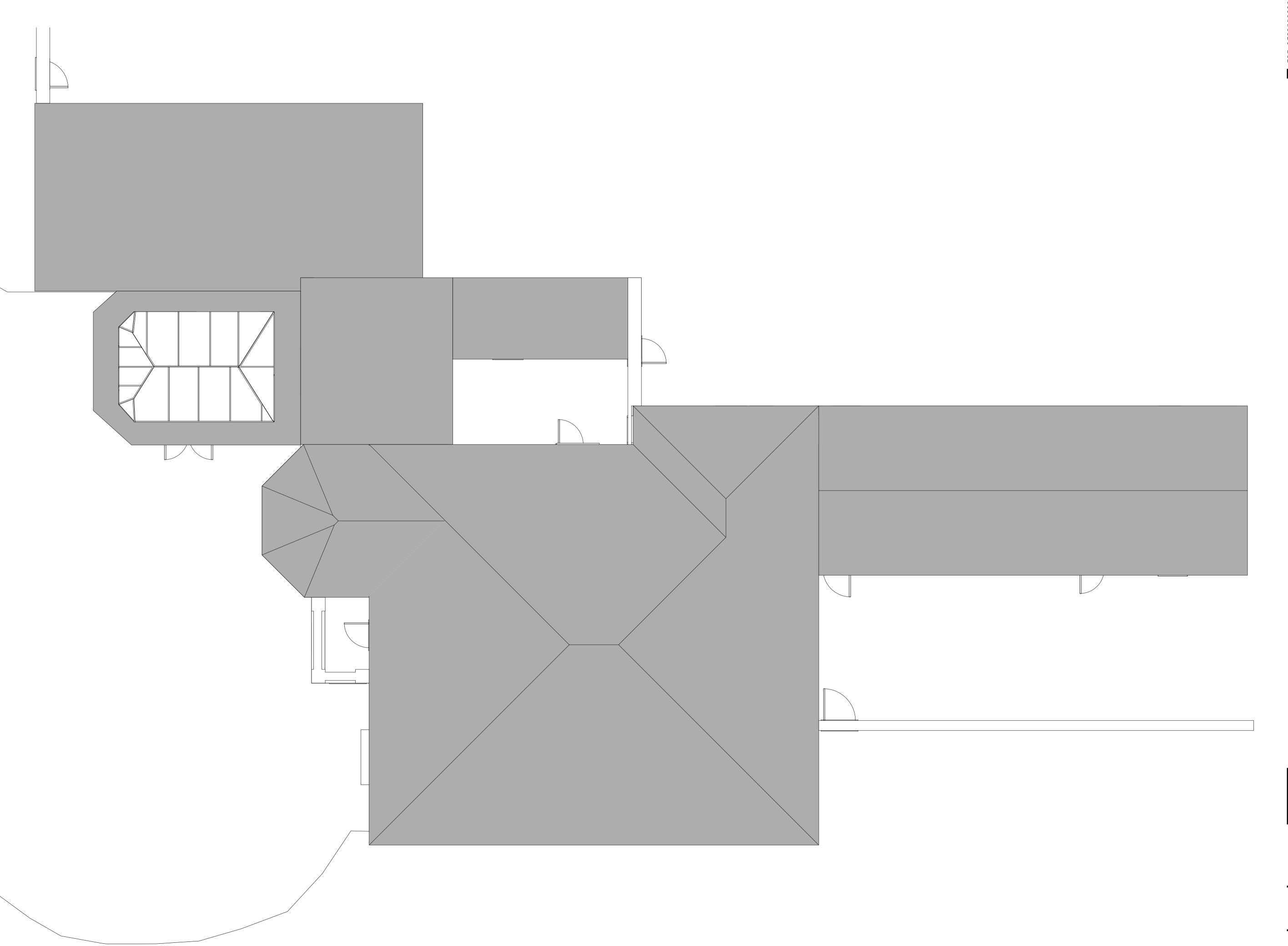
Address: Park Hall, Aislaby

First floor, as proposed

Dwg No : 300-04 Job Ref: 153092 Scale: @A1 1:50

DRAFT

First floor, as proposed 1:50



Roof plan, as proposed 1:50

The use of this data/drawing by the recipient acts as an agreement of the following statements. If you do not agree with any of the following information supplied to you please do not use the data/drawing and report any discrepancies in writing to Sanderson Weatherall before proceeding. All drawings are based upon site information supplied by third parties/sub contractors and as such their accuracy cannot be guaranteed. All features are approximate and subject to clarification by a detailed topographical survey, statutory service enquiries and confirmation of the legal boundaries. Check all dimensions on site. Drawings printed on mediums such as paper are not to be relied upon for scaling purposes as dimensional inaccuracy occur resulting from changes in environmental conditions. Use figured dimensions in all cases. All dimensions to be in metric standards unless stated otherwise.

Property of Sanderson Weatherall, 25 Wellington Street, Leeds. LS1 4WG. All rights of the copyright holders reserved. Unauthorised copying, hiring, lending of this data for financial or commercial gain prohibited ©

Revision: Drawn: Date:



Dr. Alex Stevenson

Address: Park Hall, Aislaby

Roof plan, as proposed

Dwg No : 300-05

The use of this data/drawing by the recipient acts as an agreement of the following statements. If you do not agree with any of the following information supplied to you please do not use the data/drawing and report any discrepancies in writing to Sanderson Weatherall before proceeding. All drawings are based upon site information supplied by third parties/sub contractors and as such their accuracy cannot be guaranteed. All features are approximate and subject to clarification by a detailed topographical survey, statutory service enquiries and confirmation of the legal boundaries. Check all dimensions on site. Drawings printed on mediums such as paper are not to be relied upon for scaling purposes as dimensional inaccuracy occur resulting from changes in environmental conditions. Use figured dimensions in all cases. All dimensions to be in metric standards unless stated otherwise.



South elevation, as proposed 1:50

Existing Roof Plan Existing sun room demolished new stone balustrading installed New PPC aluminium framed lantern with double glazed window units First Floor 3300 Existing greenhouse carefully demolished. New Orangery erected New PPC aluminium framed — orangery windows with double glazed window units New stone dwarf wall to match existing Ground Floor External Ground Level

West elevation, as proposed 1:50

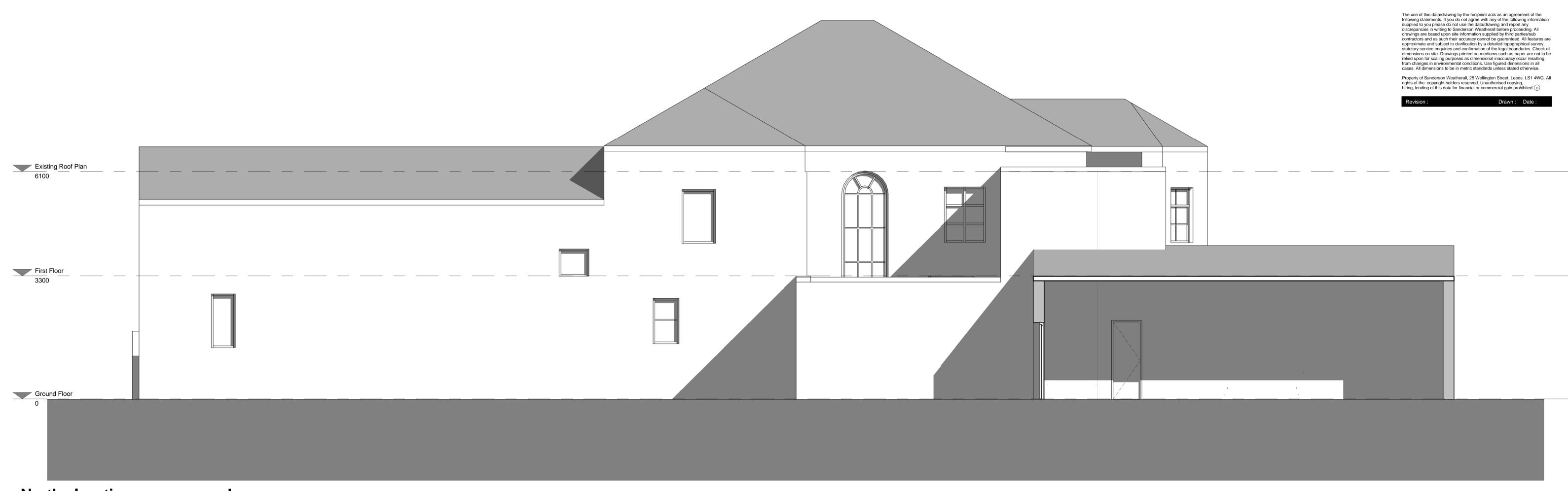


Dr. Alex Stevenson

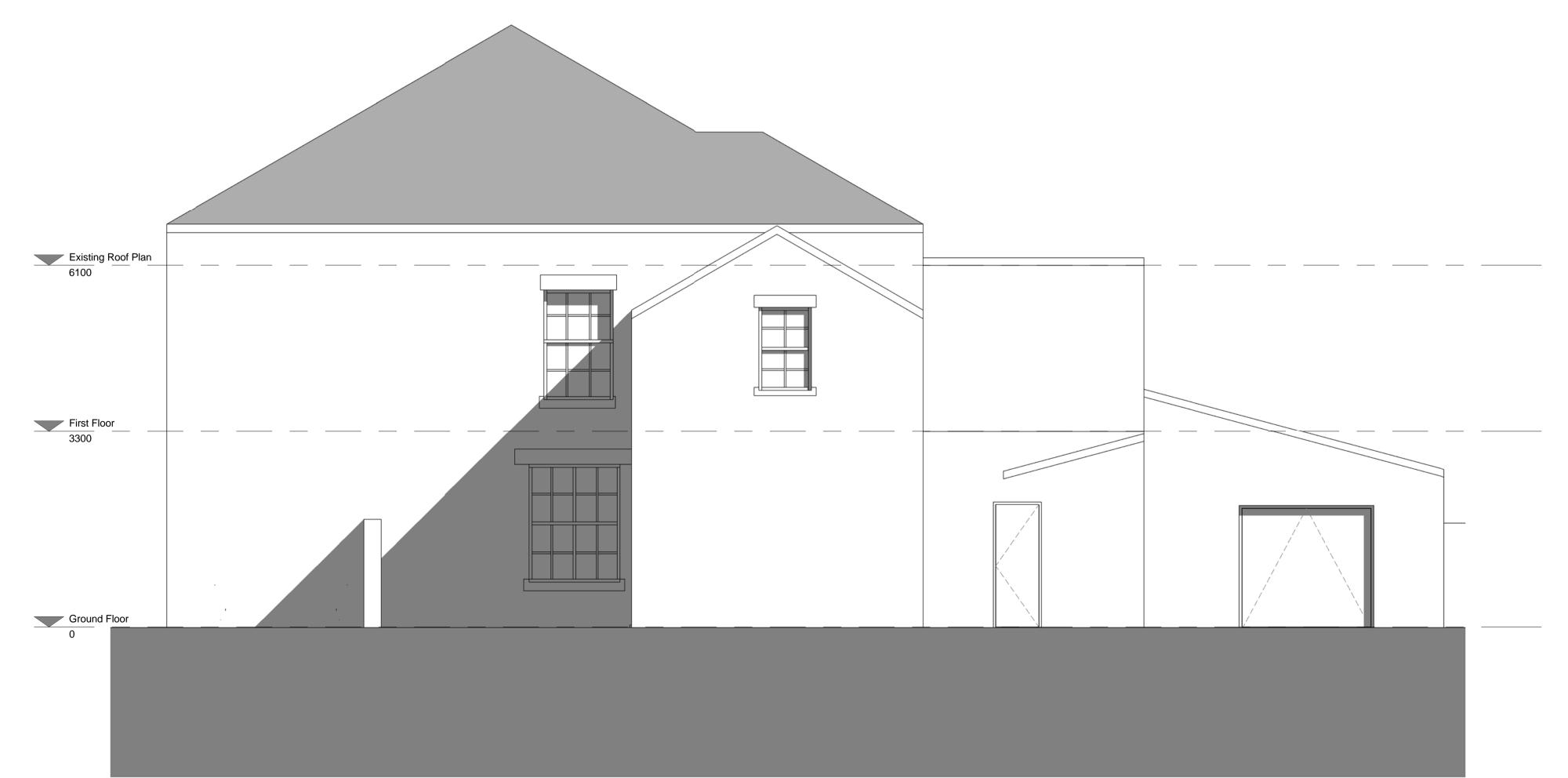
Address: Park Hall, Aislaby

Elevations, south and west, as

Job Ref :	Dwg No :	Revision:
153092	300-06	01
Drawn :	Checked:	Scale: @A1
SRi	SRi	1:50



North elevation, as proposed 1:50



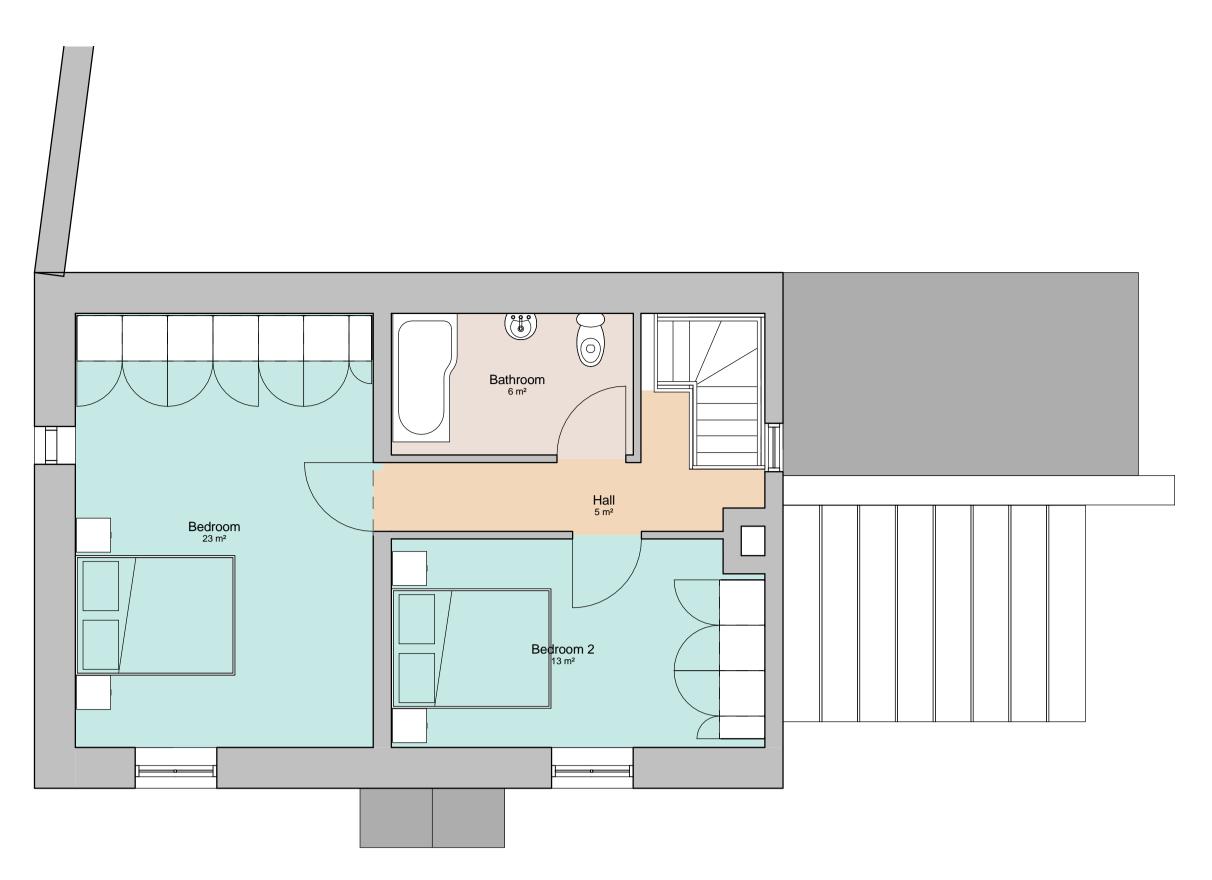
East elevation, as proposed 1:50

Dr. Alex Stevenson

Address: Park Hall, Aislaby

Elevations, north and east, as

Dwg No : 300-07



Cottage, first floor, as proposed



Cottage, ground floor, as proposed



Cottage, south elevation, as proposed



Cottage, north elevation, as proposed



Cottage, east elevation, as proposed



Cottage, West elevation, as proposed

The use of this data/drawing by the recipient acts as an agreement of the following statements. If you do not agree with any of the following information supplied to you please do not use the data/drawing and report any discrepancies in writing to Sanderson Weatherall before proceeding. All drawings are based upon site information supplied by third parties/sub contractors and as such their accuracy cannot be guaranteed. All features are approximate and subject to clarification by a detailed topographical survey, statutory service enquiries and confirmation of the legal boundaries. Check all dimensions on site. Drawings printed on mediums such as paper are not to be relied upon for scaling purposes as dimensional inaccuracy occur resulting from changes in environmental conditions. Use figured dimensions in all cases. All dimensions to be in metric standards unless stated otherwise.

Property of Sanderson Weatherall, 25 Wellington Street, Leeds. LS1 4WG. All rights of the copyright holders reserved. Unauthorised copying, hiring, lending of this data for financial or commercial gain prohibited ©

Revision : Drawn : Date :



Address : Park Hall, Aislaby

Drawing:
Keepers Cottage, as proposed

Job Ref : 153092	Dwg No : 400-01	Revision :
Drawn :	Checked:	Scale: @A1
SRi	SRi	As indicated
Status :		