

CONSTRUCTION PARAMETERS ZONE (Drill Rig Max 45m High)

Date Drn Ckd 03.07.13 SJ/RP NC



EXISTING EB-1 WELLHEAD (45m Max Height)



ZONE FOR UTILITY EQUIPMENT (1,2,3 & 4)



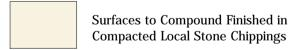
ZONE FOR EQUIPMENT

LIST OF EQUIPMENT

- 1 LOCAL EQUIPMENT ROOM
- 2 SATELLITE DISH
- 4 INSTRUMENT AIR COMPRESSOR
- 5 EB-1 WELLHEAD (Existing)
- 6 HYDRATE INHIBITOR PACKAGE
- 7 CORROSION / SCALE INHIBITOR PACKAGE
- 9 WATER PRODUCTION & RE-INJECTION WELL
- 10 12" GAS PIPELINE PIG LAUNCHER
- 11 CCTV TOWER
- 12 SURFACE WATER INTERCEPTOR PIT
- 13 DIESEL GENERATOR



Existing Forest / Woodland Area







RGS GAS PIPELINE

Drawing Title Figure 5.1 - EMS Well Site **Construction Parameter Plan**

Drawn by Check by July 2014 1:500@A1 MD RP Project No Drawing No 23428 P_11



Offices at Reading London Bristol Cambridge Cardiff Ebbsfleet Edinburgh Leeds Manchester Solihull

J:\23000 - 23999\23400 - 23499\23428 - EMS Knapton Pipeline\A4 - Dwgs & Registers\Arch\Drawings - Planning\140724-Planning Drawings\23428-ALL DRAWINGS P01_P10 WITH TABS.dwg - P_11_Proposed Construction Parameter Plan